

Bucket Screener (GBS)

PARTS MANUAL





CONTACT INFORMATION

Genesis Attachments

1000 Genesis Drive Superior, WI 54880 USA

Toll Free: 888-SHEAR-IT (888-743-2748)

Phone: 715.395.5252

E-mail: info@genesisattachments.com

Europe/Africa/Middle East Genesis GmbH

Teramostrasse 23 87700 Memmingen, Germany

Phone: +49 83 31 9 25 98 0 Fax: +49 83 31 9 25 98 80 genesis-europe.com

E-mail: info@genesis-europe.com

Asia Pacific Representative Office

24 Upper Serangoon View #12-28 Singapore 534205

Phone: +65 9673 9730

E-mail: tchoo@genesisattachments.com

Central America & Colombia

Cra 13A #89-38 / Ofi 613 Bogota, Colombia

Phone: +57 1 610 8160 / 795 8747

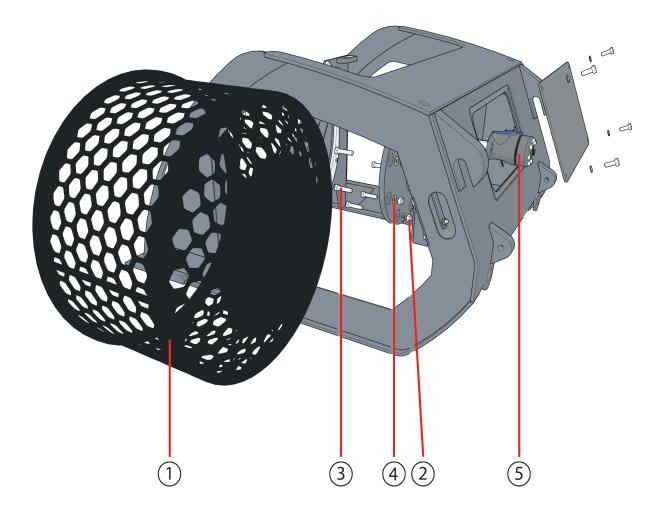
E-mail: contact@themsagroup.com

View and download all manuals: genesisattachments.com/manuals Patents: genesisattachments.com/products/patents

TABLE OF CONTENTS

	2
GBS 600 SKID STEER MODEL	
GBS 800	
GBS 1200 & 1600	
GBS 2000	10
WARRANTY	12
PARTS ORDER POLICY AND PROCEDURE	13
PARTS ORDER FORM	
INDEX	15
CONTACT INFORMATION	16

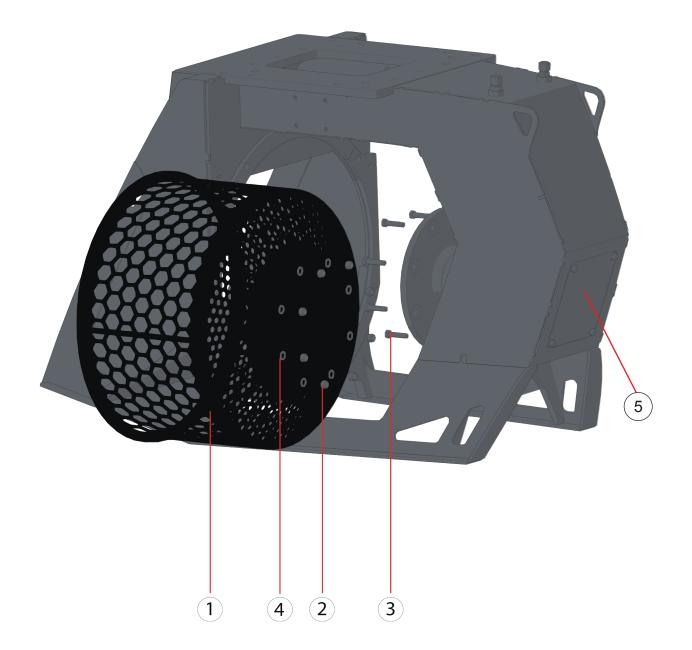
GBS 600 SKID STEER MODEL



GBS 600 SKID STEER MODEL

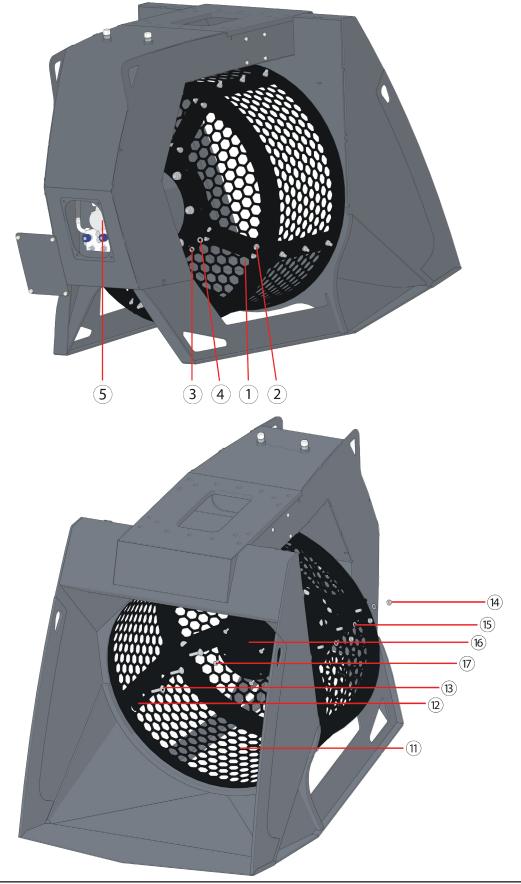
ITEM	QTY	PART NUMBER	DESCRIPTION	
1.1	1	34-2908007050	GBS 600 Drum Assembly 20 mm	
1.2	1	34-2908007051	GBS 600 Drum Assembly 30 mm	
1.3	1	34-2908007052	GBS 600 Drum Assembly 40 mm	
1.4	1	34-2908007053	GBS 600 Drum Assembly 50 mm	
1.5	1	34-2908007054	GBS 600 Drum Assembly 60 mm	
1.6	1	34-2908007055	GBS 600 Drum Assembly 80 mm	
2	8	34-0901300016	Philidas Nut	
3	8	34-0906216065	Hex Bolt	
4	8	34-0902800017	Lock Washer	
5	1	34-2908006010	Hydraulic Motor	

GBS 800



GBS 800 PART NUMBER DESCRIPTION ITEM QTY GBS 800 Drum Assembly 20 mm 1.1 34-2908007050 1 GBS 800 Drum Assembly 30 mm 1.2 1 34-2908007051 1 GBS 800 Drum Assembly 40 mm 1.3 34-2908007052 1 1.4 34-2908007053 GBS 800 Drum Assembly 50 mm GBS 800 Drum Assembly 60 mm 1.5 1 34-2908007054 1 GBS 800 Drum Assembly 80 mm 1.6 34-2908007055 2 8 34-0901300016 Philidas Nut Hex Bolt 3 8 34-0906216065 4 8 34-0902800017 Lock Washer 5 1 34-2908006010 Hydraulic Motor

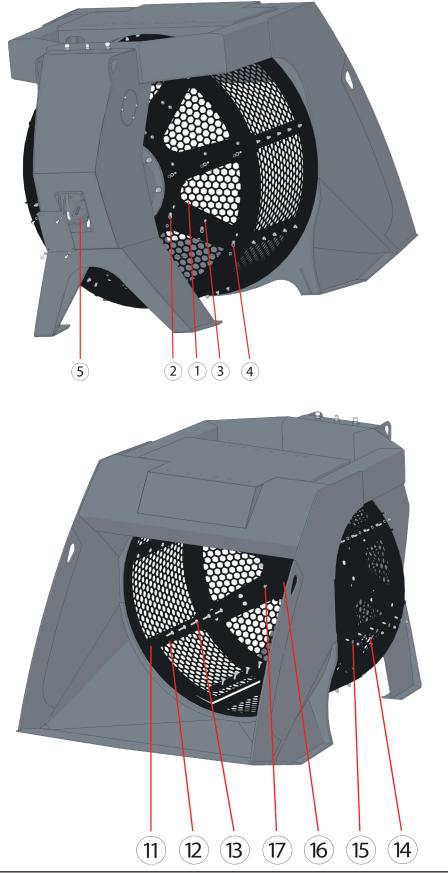
GBS 1200 & 1600



GBS 1200 & 1600

ITEM	GBS 1200		GBS 1600		DESCRIPTION
	QTY	PART NUMBER	QTY	PART NUMBER	
1.1	4	34-2912007030	4	34-2916007030	Wear Plate Face 20 mm
1.2	4	34-2912007031	4	34-2916007031	Wear Plate Face 30 mm
1.3	4	34-2912007032	4	34-2916007032	Wear Plate Face 40 mm
1.4	4	34-2912007033	4	34-2916007033	Wear Plate Face 50 mm
1.5	4	34-2912007034	4	34-2916007034	Wear Plate Face 60 mm
1.6	4	34-2912007035	4	34-2916007035	Wear Plate Face 80 mm
2	16	34-0902800017	24	34-0902800017	Lock Washer
3	16	34-2900016045	24	34-2900016040	Coach Bolt
4	16	34-0901300016	24	34-0901300016	Philidas Nut
5	1	34-2916126010	1	34-2920006010	Hydraulic Motor
11.1	4	34-2912007040	4	34-2916007040	Wear Plate Side 20 mm
11.2	4	34-2912007041	4	34-2916007041	Wear Plate Side 30 mm
11.3	4	34-2912007042	4	34-2916007042	Wear Plate Side 40 mm
11.4	4	34-2912007043	4	34-2916007043	Wear Plate Side 50 mm
11.5	4	34-2912007044	4	34-2916007044	Wear Plate Side 60 mm
11.6	4	34-2912007045	4	34-2916007045	Wear Plate Side 80 mm
12	4	34-2912007010	8	34-2916007010	Clamping Strip
13	12	34-2900016065	32	34-2900016070	Coach Bolt
14	12	34-0901300016	32	34-0901300016	Philidas Nut
15	12	34-0902800017	32	34-0902800017	Lock Washer
16	1	34-2912007020	1	34-2916007020	Inspection Panel
17	4	34-0900612030	4	34-0900612030	Screw SKT CSK

GBS 2000



	GBS 2000				
ITEM QTY PART NUMBER DESCRIPTION			DESCRIPTION		
1.1	8	34-2920007030	GBS 2000 Wear Plate Face 20 mm		
1.2	8	34-2920007031	GBS 2000 Wear Plate Face 30 mm		
1.3	8	34-2920007032	GBS 2000 Wear Plate Face 40 mm		
1.4	8	34-2920007033	GBS 2000 Wear Plate Face 50 mm		
1.5	8	34-2920007034	GBS 2000 Wear Plate Face 60 mm		
1.6	8	34-2920007035	GBS 2000 Wear Plate Face 80 mm		
2	48	34-0902800017	Lock Washer		
3	48	34-2900016045	Coach Bolt		
4	48	34-0901300016	Philidas Nut		
5	1	34-2920006010	Hydraulic Motor		
11.1	8	34-2920007040	GBS 2000 Wear Plate Side 20 mm		
11.2	8	34-2920007041	GBS 2000 Wear Plate Side 30 mm		
11.3	8	34-2920007042	GBS 2000 Wear Plate Side 40 mm		
11.4	8	34-2920007043	GBS 2000 Wear Plate Side 50 mm		
11.5	8	34-2920007044	GBS 2000 Wear Plate Side 60 mm		
11.6	8	34-2920007045	GBS 2000 Wear Plate Side 80 mm		
12	8	34-2920007010	Clamping Strip		
13	40	34-2900016065	Coach Bolt		
14	40	34-0901300016	Philidas Nut		
15	40	34-0902800017	Lock Washer		
16	1	34-2920007020	Inspection Panel		
17	8	34-0900612030	Screw SKT CSK		

WARRANTY

Claim Procedure

Notify the Genesis Service Department of the potential warranty claim prior to making the repair. Digital pictures are very helpful for diagnosing problems and recommending repairs.

Contact the Genesis Service Department before making alterations, changes or repairs to any component that is going to be considered for warranty. Not doing so will void all Genesis warranty consideration.

The Genesis Service Department will issue an authorization number to track the repair costs, outgoing parts, and/or defective parts returning to the factory.

Replacement parts must be ordered using a purchase order number. Shipping is standard ground. Overnight shipping is available by request, and Genesis will not cover the shipping charge.

When the repair is complete, submit an invoice to the Genesis Service Department within 30 days. Include itemized internal labor reporting, parts lists and invoices for outside contractors. Reference the authorization number on all invoices.

When returning parts for warranty consideration, include a copy of any related Genesis paperwork along with any other necessary documentation to ensure proper processing and credit. The Genesis Service Department will provide the necessary forms.

Your account will be credited when the warranty claim is accepted.

Please direct any questions to the Genesis Service Department: 715-395-5252

PARTS ORDER POLICY AND PROCEDURE

Parts Orders Should Include

- Purchase order number
- Model and serial number of attachment
- Part number and quantity needed
- Shipping and billing address
- Method of shipment or required delivery date

Placing Orders

Orders may be placed by phone, e-mail or fax. To fax an order, use the form on the following page. Contact information is located at the front of this manual.

Part Numbers

Part numbers are listed in a separate Parts Manual or, if included, the Parts section of this manual. Contact the Genesis Parts Department with questions regarding part numbers, availability and pricing.

Shipping

All orders will be shipped best way surface unless an alternate shipping method is requested. Shipping charges are not included in the purchase price of parts.

<u>Invoices</u>

All invoices are due upon receipt. Any accounts with invoices open beyond 60 days are subject to review and may be placed on C.O.D. status without further notice.

<u>Returns</u>

Unused Genesis parts may be returned with proper documentation. Return shipping is the responsibility of the purchaser. Credit will be issued upon return, less a 20% restocking fee. Documentation is required for credit of returned parts. Contact the Genesis Parts Department at 715-395-5252 for a RGA (Return Goods Authorization) number and form.

Return Goods Authorization

All parts returned to Genesis for warranty consideration must be returned with a completed RGA (Return Goods Authorization) provided by the Genesis Parts Department. The form needs to be completed in its entirety, including any additional information requested by the Parts or Service Department. Return freight is the responsibility of the shipper and will be credited upon claim approval. A determination to accept or deny the claim will be made based on the information available to Genesis. Warranty on purchased parts other than wear components is 6 months. There is no warranty period on wear parts or components.



PARTS ORDER FORM

Customer:	Date:
Phone:	Contact:
Shipping Address:	E-mail:
	Billing Address:
Purchase Order:	Shipping Method:
Model:	Serial Number:

Quantity	Part Number	Description	Price

E-mail to the Genesis Parts Department: genesisparts@genesisattachments.com For assistance, call 715-395-5252

INDEX

34-0900612030 Screw SKT CSK 9, 11 34-0901300016 Philidas Nut 5, 7, 9, 11 34-0902800017 Lock Washer 5, 7, 9, 11 34-0906216065 Hex Bolt 5, 7 34-2900016040 Coach Bolt 9 34-2900016045 Coach Bolt 9, 11 34-2900016065 Coach Bolt 9, 11 34-2900016070 Coach Bolt 9 34-2908006010 Hydraulic Motor 5, 7 34-2908007050 GBS 600 Drum Assembly 20 mm 5 34-2908007050 GBS 800 Drum Assembly 20 mm 7 5 34-2908007051 GBS 600 Drum Assembly 30 mm 34-2908007051 GBS 800 Drum Assembly 30 mm 7 34-2908007052 GBS 600 Drum Assembly 40 mm 5 34-2908007052 GBS 800 Drum Assembly 40 mm 7 34-2908007053 GBS 600 Drum Assembly 50 mm 5 34-2908007053 GBS 800 Drum Assembly 50 mm 7 34-2908007054 GBS 600 Drum Assembly 60 mm 5 34-2908007054 GBS 800 Drum Assembly 60 mm 7 34-2908007055 GBS 600 Drum Assembly 80 mm 5 34-2908007055 GBS 800 Drum Assembly 80 mm 7 34-2912007010 Clamping Strip 9 34-2912007020 Inspection Panel 9 34-2912007030 Wear Plate Face 20 mm 9 34-2912007031 Wear Plate Face 30 mm 9 34-2912007032 Wear Plate Face 40 mm 9 34-2912007033 Wear Plate Face 50 mm 9 34-2912007034 Wear Plate Face 60 mm 9 34-2912007035 Wear Plate Face 80 mm 9 34-2912007040 Wear Plate Side 20 mm q 34-2912007041 Wear Plate Side 30 mm 9 9 34-2912007042 Wear Plate Side 40 mm 34-2912007043 Wear Plate Side 50 mm q 34-2912007044 Wear Plate Side 60 mm 9 34-2912007045 Wear Plate Side 80 mm 9 34-2916007010 Clamping Strip 9 34-2916007020 Inspection Panel 9 34-2916007030 Wear Plate Face 20 mm 9 34-2916007031 Wear Plate Face 30 mm 9 34-2916007032 Wear Plate Face 40 mm 9 34-2916007033 Wear Plate Face 50 mm 9 34-2916007034 Wear Plate Face 60 mm 9 34-2916007035 Wear Plate Face 80 mm 9 34-2916007040 Wear Plate Side 20 mm 9 34-2916007041 Wear Plate Side 30 mm 9 34-2916007042 Wear Plate Side 40 mm 9 34-2916007043 Wear Plate Side 50 mm q 34-2916007044 Wear Plate Side 60 mm 9 34-2916007045 Wear Plate Side 80 mm q 34-2916126010 Hydraulic Motor 9 34-2920006010 Hydraulic Motor 9, 11 34-2920007010 Clamping Strip 11 34-2920007020 Inspection Panel 11 34-2920007030 GBS 2000 Wear Plate Face 20 mm 11 34-2920007031 GBS 2000 Wear Plate Face 30 mm 11

34-2920007032 GBS 2000 Wear Plate Face 40 mm 11 34-2920007033 GBS 2000 Wear Plate Face 50 mm 11 34-2920007034 GBS 2000 Wear Plate Face 60 mm 11 34-2920007035 GBS 2000 Wear Plate Face 80 mm 11 34-2920007040 GBS 2000 Wear Plate Side 20 mm 11 11 34-2920007041 GBS 2000 Wear Plate Side 30 mm 34-2920007042 GBS 2000 Wear Plate Side 40 mm 11 34-2920007043 GBS 2000 Wear Plate Side 50 mm 11 34-2920007044 GBS 2000 Wear Plate Side 60 mm 11 34-2920007045 GBS 2000 Wear Plate Side 80 mm 11 Contact Information 2, 16 GBS 600 Skid Steer Model 4, 5 GBS 800 6,7 GBS 1200 & 1600 8, 9 GBS 2000 10, 11 Parts Order Form 14 Parts Order Policy and Procedure 13 Table of Contents 3

Warranty 12



CONTACT INFORMATION

Genesis Attachments

1000 Genesis Drive Superior, WI 54880 USA

Toll Free: 888-SHEAR-IT (888-743-2748)

Phone: 715.395.5252

E-mail: info@genesisattachments.com

Europe/Africa/Middle East Genesis GmbH

Teramostrasse 23 87700 Memmingen, Germany

Phone: +49 83 31 9 25 98 0 Fax: +49 83 31 9 25 98 80 genesis-europe.com

E-mail: info@genesis-europe.com

Asia Pacific Representative Office

24 Upper Serangoon View #12-28 Singapore 534205

Phone: +65 9673 9730

E-mail: tchoo@genesisattachments.com

Central America & Colombia

Cra 13A #89-38 / Ofi 613 Bogota, Colombia

Phone: +57 1 610 8160 / 795 8747

E-mail: contact@themsagroup.com

View and download all manuals: genesisattachments.com/manuals Patents: genesisattachments.com/products/patents

