

Hydraulic Breaker (GHB 10,000)

PARTS MANUAL





CONTACT INFORMATION

Genesis Attachments

1000 Genesis Drive Superior, WI 54880 USA

Toll Free: 888-SHEAR-IT (888-743-2748)

Phone: 715.395.5252

E-mail: info@genesisattachments.com

Europe/Africa/Middle East Genesis GmbH

Teramostrasse 23 87700 Memmingen, Germany

Phone: +49 83 31 9 25 98 0 Fax: +49 83 31 9 25 98 80 genesis-europe.com

E-mail: info@genesis-europe.com

Asia Pacific Representative Office

24 Upper Serangoon View #12-28 Singapore 534205

Phone: +65 9673 9730

E-mail: tchoo@genesisattachments.com

Central America & Colombia

Cra 13A #89-38 / Ofi 613 Bogota, Colombia

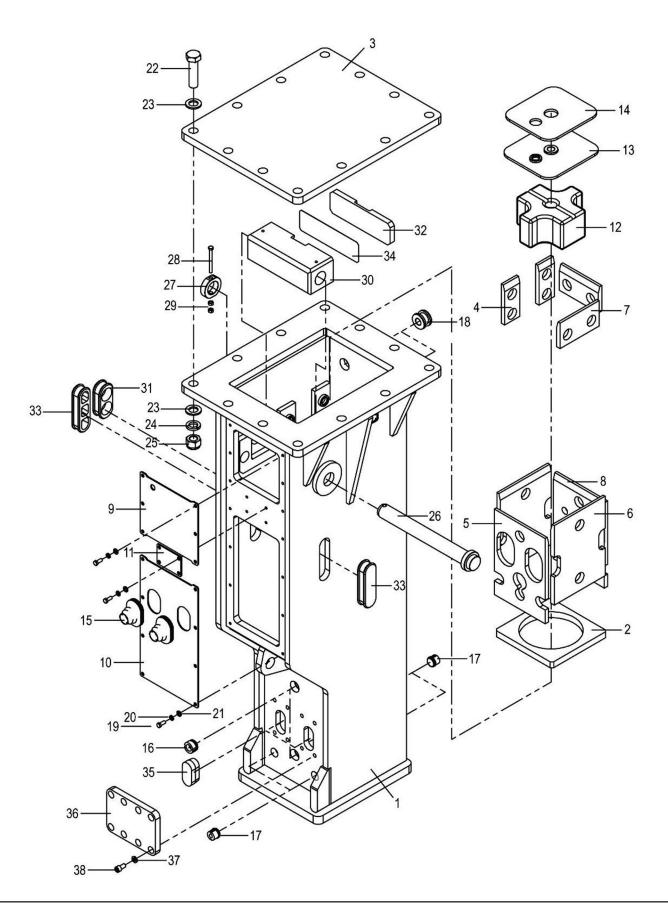
Phone: +57 1 610 8160 / 795 8747

E-mail: contact@themsagroup.com

View and download all manuals: genesisattachments.com/manuals Patents: genesisattachments.com/products/patents

TABLE OF CONTENTS CONTACT INFORMATION 2 HOUSING ASSEMBLY 4 AUTO GREASE CARTRIDGE 6 HAMMER ASSEMBLY 8 BACK HEAD ASSEMBLY 10 CYLINDER ASSEMBLY 12 FRONT HEAD ASSEMBLY ACCUMULATOR ASSEMBLY 16 GAS CHARGING KIT 18 WARRANTY 19 PARTS ORDER POLICY AND PROCEDURE 20 PARTS ORDER FORM 21 INDEX 22 CONTACT INFORMATION

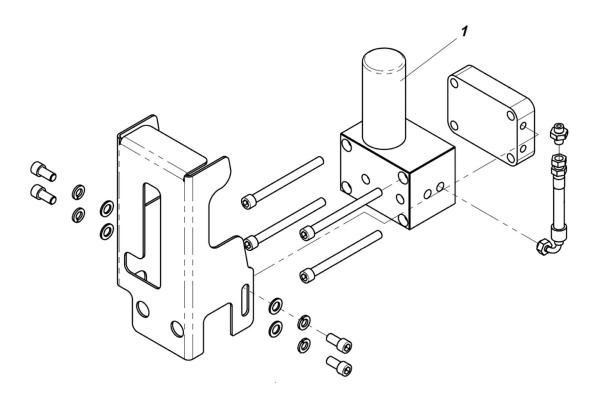
HOUSING ASSEMBLY



HOUSING ASSEMBLY

ITEM	QTY	PART NUMBER	DESCRIPTION	
1	1	07-9086	Housing	
2	1	07-9088	Base Buffer	
3	1	07-9087	Top Plate	
4	2	07-8895	Wearing Plate	
5	1	07-9089	Wearing Plate	
6	2	07-9090	Wearing Plate	
7	2	07-9091	Wearing Plate	
8	1	07-9092	Wearing Plate	
9	1	07-9093	Cover Plate 1	
10	1	07-9094	Cover Plate 2	
11	1	07-8901	Cover Plate 3	
12	1	07-8902	Top Buffer	
13	1	07-9095	Top Plate	
14	1	07-9096	Top Wearing Plate	
15	2	07-8903	Port Cover (In, Out)	
16	2	07-8907	Rubber Grease	
17	4	07-8908	Rubber Plug	
18	2	07-8909	Rubber Plug	
19	18	07-8913	Hex Bolt	
20	18	07-8927	Lock Washer	
21	18	07-8921	Flat Washer	
22	12	07-8916	Hex Bolt	
23	24	07-8924	Flat Washer	
24	12	07-8931	Lock Washer	
25	12	07-8920	Nylon Lock Nut	
26	1	07-9097	Pin	
27	1	07-9098	Stopper	
28	1	07-9099	Hex Bolt	
29	2	07-8917	Hex Nut	
30	1	07-9100	Front Block	
31	1	07-8890	Rubber Plug	
32	1	07-9101	Front Plate	
33	2	07-8892	Rubber Plug	
34	1	07-9102	Shim Plate	
35	2	07-8899	Toolpin Stop	
36	1	07-9103	Housing Toolpin Cover	
37	8	07-8928	Lock Washer	
38	8	07-8925	Socket Bolt	

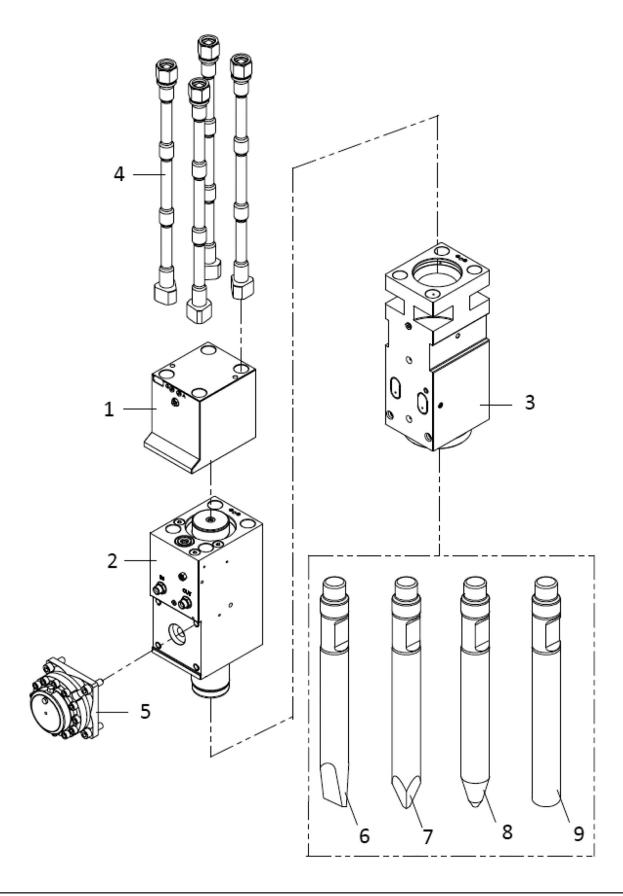
AUTO GREASE CARTRIDGE



AUTO GREASE CARTRIDGE

ITEM	QTY	PART NUMBER	DESCRIPTION
1	1	07-8932	Auto Grease Pump Assembly
	1	07-8933	Replacement Grease Cartridge
	1	07-9302	Replacement Grease Cartridge - 20 count

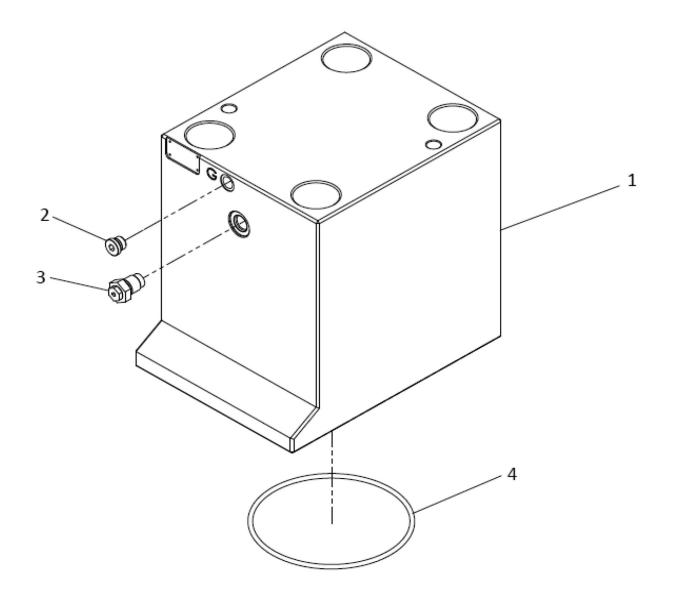
HAMMER ASSEMBLY



HAMMER ASSEMBLY

ITEM	QTY	PART NUMBER	DESCRIPTION	
1	1	07-8575	Back Head Group	
2	1	07-8577	Cylinder Group	
3	1	07-8585	Front Head Group	
4	4	07-8592	Side Rod Group	
5	1	07-8596	Accumulator Group	
6	1	07-8834	Chisel Tool	
7	1	07-8885	Moil Tool	
8	1	07-8880	Cone Tool	
9	1	07-8871	Blunt Tool	
	1	07-8597	Seal Kit	

BACK HEAD ASSEMBLY

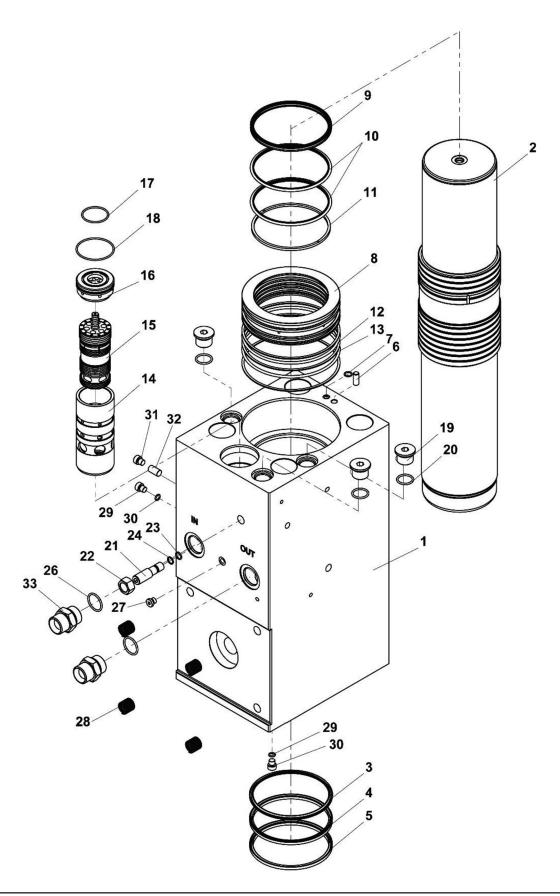


BACK HEAD ASSEMBLY

ITEM	QTY	PART NUMBER	DESCRIPTION
1	1	07-8576	Back Head
2	1	07-8446	Socket Plug
3	1	07-8429	Gas Charging Valve Assembly
4	1	*	O-Ring (Part of Seal Kit)

^{*} Not Sold Separately. See Hammer Assembly for Seal Kit.

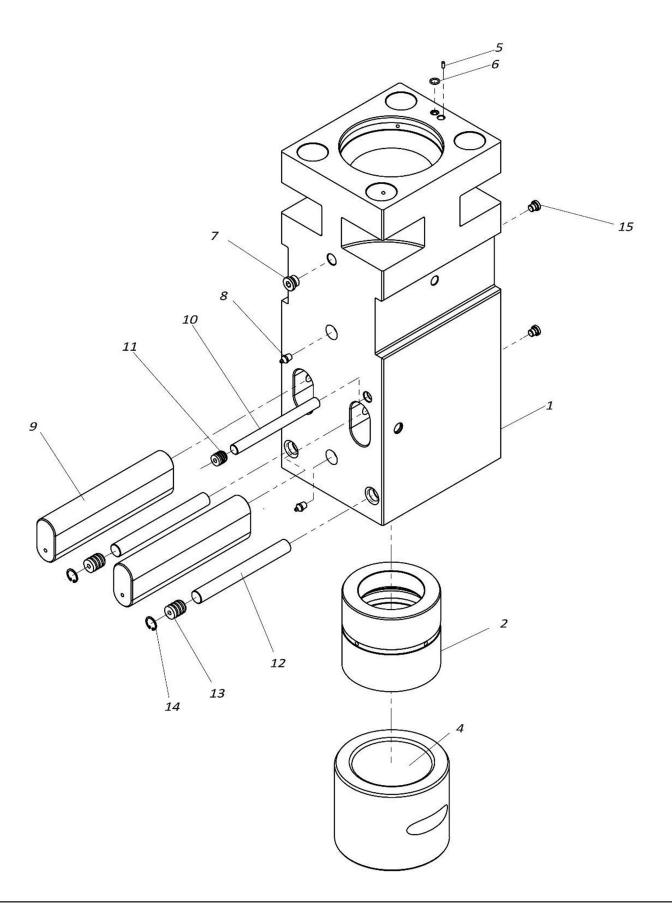
CYLINDER ASSEMBLY



CYLINDER ASSEMBLY

ITEM	QTY	PART NUMBER	DESCRIPTION	
1	1	07-8578	Cylinder	
2	1	07-8579	Piston	
3	1	*	Buffer Ring (Part of Seal Kit)	
4	1	*	U-Packing (Part of Seal Kit)	
5	1	*	Dust Seal	
6	1	07-8414	Guide Pin	
7	1	*	O-Ring (Part of Seal Kit)	
8	1	07-8580	Seal Housing	
9	1	*	Gas Seal (Part of Seal Kit)	
10	2	*	Step Seal (Part of Seal Kit)	
11	1	*	Buffer Ring (Part of Seal Kit)	
12	2	*	O-Ring (Part of Seal Kit)	
13	3	*	Backup Ring (Part of Seal Kit)	
14	1	07-8581	Valve Spool Guide	
15	1	07-8582	Spool	
16	1	07-8583	Spool Cover	
17	1	*	O-Ring (Part of Seal Kit)	
18	1	*	O-Ring (Part of Seal Kit)	
19	3	07-8430	Socket Plug	
20	3	*	O-Ring (Part of Seal Kit)	
21	1	07-8431	Adjust Bolt	
22	1	07-8424	Adjust Nut	
23	1	*	O-Ring (Part of Seal Kit)	
24	1	*	Backup Ring (Part of Seal Kit)	
25	2	07-8584	Adapter	
26	2	*	O-Ring	
27	1	07-8443	Socket Plug	
28	4	07-8428	Heli Coil	
33	2	07-8415	Socket Plug	
34	2	*	O-Ring (Part of Seal Kit)	
35	1	07-8408	Metric Hollow Hex Plug	
36	1	07-8407	Auto Shut-off Pin	

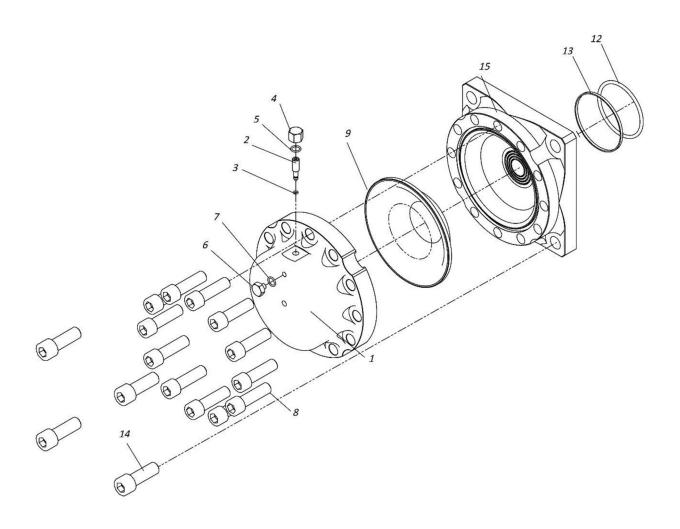
^{*} Not Sold Separately. See Hammer Assembly for Seal Kit.



FRONT HEAD ASSEMBLY

ITEM	QTY	PART NUMBER	DESCRIPTION
1	1	07-8586	Front Head
2	1	07-8587	Upper Bushing
4	1	07-8588	Tool Bushing (Box)
5	1	07-8414	Guide Pin
6	1	*	O-Ring (Part of Seal Kit)
7	1	07-8444	Socket Plug
8	2	07-8445	Grease Nipple
9	2	07-8589	Tool Pin
10	1	07-8590	Upper Bushing Pin
11	1	07-8405	Rubber Plug
12	2	07-8591	Bushing Pin
13	2	07-8438	Rubber Plug
14	2	07-8411	Snap Ring
15	2	07-8443	Socket Plug

^{*} Not Sold Separately. See Hammer Assembly for Seal Kit.

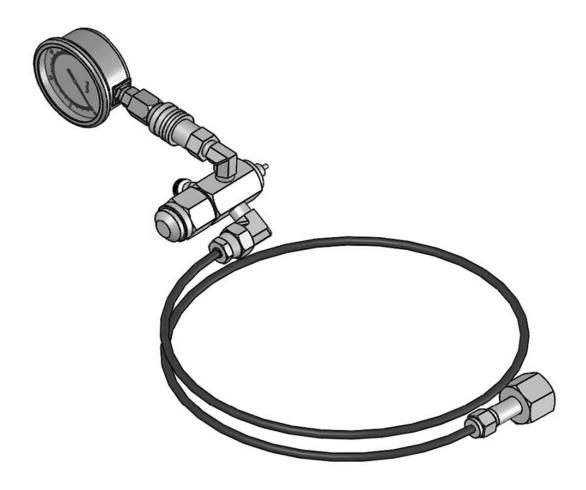


ACCUMULATOR ASSEMBLY

ITEM	QTY	PART NUMBER	DESCRIPTION
1	1	07-8417	Accumulator Cover
2	1	07-8426	Gas Charging Bolt
3	1	*	O-Ring (Part of Seal Kit)
4	1	07-8427	Gas Charging Cap
5	1	*	O-Ring (Part of Seal Kit)
6	1	07-8416	Plug
7	1	*	O-Ring (Part of Seal Kit)
8	12	07-8449	Socket Bolt
9	1	07-8419	Membrane
10	1	07-9283	Bottom Assembly
11	1	*	Inner Valve Assembly
12	1	*	O-Ring
13	1	*	Backup Ring
14	4	07-8450	Socket Bolt

^{*} Not Sold Separately. See Hammer Assembly for Seal Kit.

GAS CHARGING KIT



ITEM	QTY	PART NUMBER	DESCRIPTION
1	1	07-9129	Gas Charging Kit

WARRANTY

Claim Procedure

Notify the Genesis Service Department of the potential warranty claim prior to making the repair. Digital pictures are very helpful for diagnosing problems and recommending repairs.

Contact the Genesis Service Department before making alterations, changes or repairs to any component that is going to be considered for warranty. Not doing so will void all Genesis warranty consideration.

The Genesis Service Department will issue an authorization number to track the repair costs, outgoing parts, and/or defective parts returning to the factory.

Replacement parts must be ordered using a purchase order number. Shipping is standard ground. Overnight shipping is available by request, and Genesis will not cover the shipping charge.

When the repair is complete, submit an invoice to the Genesis Service Department within 30 days. Include itemized internal labor reporting, parts lists and invoices for outside contractors. Reference the authorization number on all invoices.

When returning parts for warranty consideration, include a copy of any related Genesis paperwork along with any other necessary documentation to ensure proper processing and credit. The Genesis Service Department will provide the necessary forms.

Your account will be credited when the warranty claim is accepted.

Please direct any questions to the Genesis Service Department: 715-395-5252

PARTS ORDER POLICY AND PROCEDURE

Parts Orders Should Include

- · Purchase order number
- Model and serial number of attachment
- Part number and quantity needed
- Shipping and billing address
- Method of shipment or required delivery date

Placing Orders

Orders may be placed by phone, e-mail or fax. To fax an order, use the form on the following page. Contact information is located at the front of this manual.

Part Numbers

Part numbers are listed in a separate Parts Manual or, if included, the Parts section of this manual. Contact the Genesis Parts Department with questions regarding part numbers, availability and pricing.

Shipping

All orders will be shipped best way surface unless an alternate shipping method is requested. Shipping charges are not included in the purchase price of parts.

Invoices

All invoices are due upon receipt. Any accounts with invoices open beyond 60 days are subject to review and may be placed on C.O.D. status without further notice.

Returns

Unused Genesis parts may be returned with proper documentation. Return shipping is the responsibility of the purchaser. Credit will be issued upon return, less a 20% restocking fee. Documentation is required for credit of returned parts. Contact the Genesis Parts Department at 715-395-5252 for an RGA (Return Goods Authorization) number and form.

Return Goods Authorization

All parts returned to Genesis for warranty consideration must be returned with a completed RGA (Return Goods Authorization) provided by the Genesis Parts Department. The form needs to be completed in its entirety, including any additional information requested by the Parts or Service Department. Return freight is the responsibility of the shipper and will be credited upon claim approval. A determination to accept or deny the claim will be made based on the information available to Genesis. Warranty on purchased parts other than wear components is 6 months. There is no warranty period on wear parts or components.



PARTS ORDER FORM

Customer:				
Phone:				
Shipping Address:				
		_		
Purchase Order:		_ Shipping Method:		
Model:		Serial Number:		
Quantity	Part Number	Description	Price	

E-mail to the Genesis Parts Department: genesisparts@genesisattachments.com For assistance, call 715-395-5252

INDEX



CONTACT INFORMATION

Genesis Attachments

1000 Genesis Drive Superior, WI 54880 USA

Toll Free: 888-SHEAR-IT (888-743-2748)

Phone: 715.395.5252 Fax: 715.395.5255

E-mail: info@genesisattachments.com

Europe/Africa/Middle East Genesis GmbH

Teramostrasse 23 87700 Memmingen, Germany

Phone: +49 83 31 9 25 98 0 Fax: +49 83 31 9 25 98 80 genesis-europe.com

E-mail: info@genesis-europe.com

Asia Pacific Representative Office

24 Upper Serangoon View #12-28 Singapore 534205

Phone: +65 9673 9730

E-mail:

tchoo@genesisattachments.com

Central America & Colombia

Cra 13A #89-38 / Ofi 613 Bogota, Colombia

Phone: +57 1 610 8160 / 795 8747

E-mail: contact@themsagroup.com

